

Equipment for the Foodservice Industry value + quality + service

Cube Ice Machine

Model No: **IM-220**



IM-220

Features

Features:

- Corrosion resistant exterior
- Door allows easy access to ice in the bin
- Durable core micro-computer control system for quick and easy operation
- A special built-in follow water type evaporator, increases the transparency and hardness of the ice
- Special injection tank, simple and clean, nice heat preservation performance, effectively keeps ice more hard
- Unique ice type gives a refreshing, crisp and clean tasting full cube sized ice

 Easy to adjust the thickness of the ice depending on your requirements

Warranty:

 One year parts and labour. For full warranty details visit https://www.efifoodequip.com/ warranty-info.php



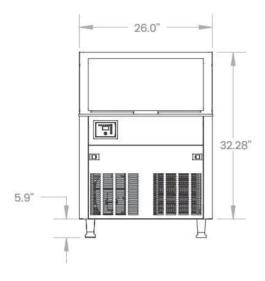


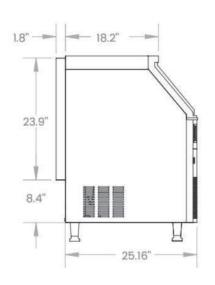


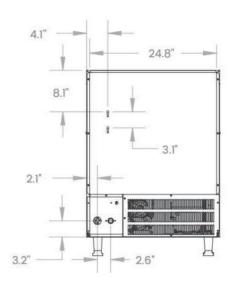












Model	Refrigerant -	Dimension (mm) (inch)			Condenser Unit	Amps	Voltage (V/Hz)	Power (W)	Bin Capacity (kg)	Output LB/24hr (kg)	Net Weight (kg) (lb)
		W	D	Н					(lb)	(lb)	()
IM-220	R290 -	660	685	970	- Air	6	115/60	526 -	36	95	66
		26	26.96	38.18					80	210	145

Specifications subject to change without notice.



EFI Sales Ltd. Toronto Office 515 Hanlon Creek Blvd Guelph, ON N1C 0A1 EFI Sales Ltd. Vancouver Office 26895 Gloucester Way Langley, BC V4W 3Y3 Distribution Facilities: Toronto, ON Langley, BC (888) 565-9920 Toll Free (519) 822-1895 Toronto (604) 607-8850 Vancouver info@efifoodequip.com www.efifoodequip.com